









RECOGNIZED QUALITY

Flexidoor sectional doors fulfil all the European standards for safety requirements.

All the safety components are an integral part of our door, giving our customers the guarantee that our products are designed to ensure safety and well-being.



TECHNICAL ASSISTANCE

Flexidoor has a specialized and skilled technical team which offers you all the necessary support since the planning up to the installation phase. This way, safety will be at your side during the time of work execution.



WELL-BEING IS ALWAYS ON OUR MIND!

Nowadays aesthetic appearance of our homes has a huge importance, even because it is fundamental that we feel good in what is, after all, our home. So we have at your disposal different types of sectional doors with the most varied settings so that you can always get what you want.







SECTIONAL DOORS PANELS

PANELS

Flexidoor sandwich panel has a set of features that allows the panel to obtain optimum characteristics of thermal insulation, acoustic insulation, water tightness and resistance to wind load.

For this, Flexidoor uses a modern technology on its factoring process.


technology on its factoring process, allowing total control over the product quality as well as the ability to handle with all orders.

In order to achieve the most demanding needs, Flexidoor also offers 80 mm Panel. Guided to Industrial doors, where a higher level of thermal insulation or greater wind resistance is required, the 80 mm thick panel is the perfect solution.

PANEL

THICKNESS





Technical Specifications

- Heat transfer coefficient:
- Panel 610 mm with seal: U= 0.76 W/m2K
- Panel 500 mm with seal: U= 0.80 W/m2K
- Panel 610 / 500 mm without seal: U=0.53 W/m2K
- Closed cell content: ± 94%
- All panels are lined internally and externally with a protective PVC film
- Density: ± 45 kg/m3
- Adhesive strength: ± 0.10 MPa
- Compressive strength: ± 0.13 MPa
- Compressive Modulus of Elasticity: ± 2.68 MPa
- Thermal conductivity: ± 0.14 W/mk








GROOVE

FINISHING





OTHER AVAILABLE RAL COLOURS

NOTE: Finishing and colours are only available on the 40mm panel.

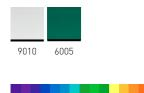


FAME

FINISHING








OTHER AVAILABLE RAL COLOURS



FRAME WOOD



LIGHT DARK




NOTE: Finishing and colours are only available on the 40mm panel.



FLAT

FINISHING





NOTE: Finishing and colours are only available on the 40mm panel.



MICRO RIB

FINISHING




MICRO RIB





OTHER AVAILABLE RAL COLOURS




NOTE: Finishing and colours are only available on the 40mm panel.

DARK DESIGN PANEL

FINISHING




DARK DESIGN




FINISHING







NOTE: Finishing and colours are only available on the 40mm panel.







RESIDENTIAL SECTIONAL DOORS

FLEXIDOOR

Flexidoor considers the innovation a form of learning about the new ways of offering a better product to our customers. As well as the continuous efficiency gains demand with the objective of creating value for the entire organization and its partners.

Thus, the day by day R&D Department

work is filled with new challenges that we believe define who we are.

This is our identity.
This is our future.

COMPOSITION OF PLUS DOOR









FLEXIDOOR ON THE LEAD OF CONSTRUCTION

Designed thinking on the installation process and in the improvement of the appearance, Flexidoor presents its New CLIP System.

The clip wall console allows headroom "built-in" with springs in front of 130mm, and makes the installation of the spring system much easier especially with only one installer. The spring safety device is hooked to the wall console, and the spring fitting is no longer fixed to the spring safety device, but "clamped" into it. This new mounting system will be the same for the three types of headroom most used: Reduced, Low and Normal. All of this makes the system more robust and easier to mount. Available for springs up to 67mm of diameter.



01

The headroom rubber seal improves the tightness of the door and the aesthetics on the outside.



02

The interior latch is supplied to give more safety.



0:

The new design improves the action of the rollers, making the door operation more smooth and quiet. In addition, increases the robustness of the track, improves safety against cutting and increases the durability of the door.



04

The new connection brackets for supporting the horizontal tracks from the ceiling, eases assembly and the adjustment of the tracks, and gives the door a cleaner look.

Available for headroom up to 600mm.



05

The rear connection profile and angle bracket ensures the correct spacing between horizontal tracks, and increases robustness of the entire door.



0

Elegant and innovative design, is flexible for allowing several setting points and robust because it has a steel solid structure.
Characteristics 100% conceived, designed and manufactured by Flexidoor.







LEVER HANDLE | EMBEDDED HANDLE

The Flexidoor sectional doors allow the customer to choose between three different types of handles: one Lever handle and two Fmbedded.

The decision is based on functional factors or simply in the personal style of each customer.

29

COMPOSITION OF BASIC DOOR





Rubber seal on top panel.



02

The new design improves the action of the rollers, making the door operation more smooth and quiet. In addition, increases the robustness of the track, improves safety against cutting and increases the durability of the door.



0

Perforated angle bracket to fit the horizontal tracks to the ceiling.



04

Metallic side hinges.

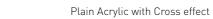
WINDOWS



PVC FRAMES

Plain Acrylic







Plain Acrylic with Rhombus effect

Aluminium Frames



Double Laminated Plain Glass



Double Laminated Plain Glass with Cross effect



Double Laminated Plain Glass with Rhombus effect

PVC and Stainless steel Frames



Round window black PVC Frame

Diameter: 330 mm



Round window Stainless steel Frame

Diameter: 240 mm or 330 mm



Square window Stainless steel Frame
Width: 310 mm • Height: 310 mm

PVC Sun effect



Sun effect with 5 acrylic windows



Sun effect with 3 acrylic windows

WINDOWS

Width: 530 mm • Height: 365 mm
Dimensions common for all windows.

AVAILABLE IN GLASS AND ACRYLIC: Plain, frosted and granulated.

33

AVAILABLE IN GLASS: Plain, frosted and granulated.

 $\ensuremath{\mathsf{NOTE}}. \\ \ensuremath{\mathsf{In}}$ the window with acrylic, the effects only exist in RAL colour 9010.

In the window with glass, the effects are available in RAL colours 1015, 6005, 8014, 9010 and bright wood effect.

The window with ABS frame is available in RAL colours 1015, 6005, 7011, 7016, 8007, 8014 and 9010.

The window with aluminium frame is available in RAL colours 1015, 6005, 7011, 7016, 8014, 9010 and bright wood effect.

ACCESSORIES

LOCKS







Simple Lock (exterior view)



Outside Quick release (for residential engine)



Lock with Handle (interior view)



Simple lock (inside view)









ACCESSORIES

The components are of crucial importance in the operation of a door.

Each accessory is subjected to rigorous tests before being selected and included in the production process, to ensure the highest quality of the product that will fulfil our customer needs.

VENTILATION GRIDS



DIMENSIONS (LxA) 530x365 mm Lacquered Aluminium Grid for better ventilation.

DIMENSIONS (LxA) 338x132 mm Ventilation Grid in PVC for evacuation of toxic gases.

FLEXIDOOR PRESENTS THE ALUFRAME SYSTEM.

The new Aluminium Frame ensures durability and an exceptional exterior aesthetic finishing. It was designed to fix the spring system and the top rubber seal to the headroom. All associated with an exceptional level of robustness.

The system has multiple fitting options, either with or without any side wall or headroom. Minimum headroom of 130mm and side wall of 90mm. Multiple add-ons of 50mm.



PASS DOOR **FLEXISTEP**

FLEXISTEP INNOVATION AT YOUR DOOR!

FINGER-SAFE SYSTEM

FlexiStep is absolute quality in every detail. Available in any RAL colour The FlexiStep system has been tested and approved with an Initial Type Testing Report (CE-ITTR) by the Notified Body Cidemco.





36

SPECIFICATIONS Pedestrian door by FlexiDoor



Rounded design with anodized or lacquered aluminium profiles



Low and safe lower threshold – easy passage



Strong construction



Intermediate hinges fixed on the aluminium profiles



Door closer



for your fingers




Pinch-proof caps - no danger 4 Points lock - when higher protection is requested



Wireless pedestrian safety kit – for automatic doors (option)

INFO: Sectional door maximum width - 5000mm







LUXDOOR

Flexidoor presents its new Sectional LUX Door. An innovative design that will promote the aesthetics of any home or building. This door is composed of an aluminium structure identical to the structure of our BIG ALU door, however, is composed of phenolic panels, capable of withstand the most demanding weather conditions and may be exposed to sun, rain and cold, keeping its aesthetics unchanged.







BEECH OAK

SMOKY BROWN PEAR

MAHOGANY WENGE

FEATURES:

- Structure of BIG ALU door in aluminium anodized or lacquered.
- Phenolic panels in Wenge, Mahogany, Beech, Oak and Smoky Brown Pear.
 For door width above 2900mm, it needs aluminium middle profiles.
- Can also be manufactured with an interior phenolic panel.

CUSTOMIZE YOUR DOOR

The Flexidoor sectional doors allow a coverage application according to each customer desire, like existing coverings used elsewhere in the building where the door will be installed.

AFTER ALL, IT'S YOUR DOOR!

OWN A UNIQUE DOOR!



CUSTOMIZE YOUR **DOOR**



CUSTOMIZE YOUR **DOOR**



CUSTOMIZATION

You can customize your door with the **image you desire.**

NOTE: Maximum door width: 3000 mm



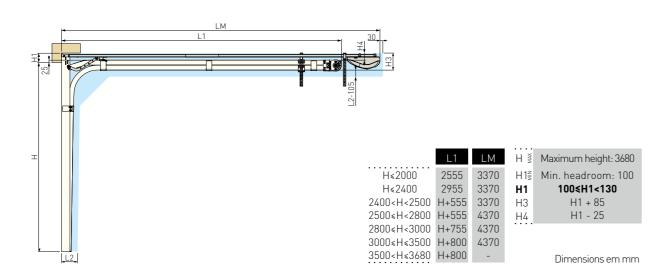


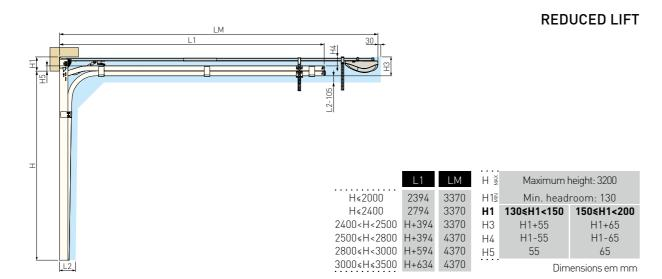
NOW YOUR DOOR CAN BE CUSTOMIZED WITH **THE DESIGN YOU WANT**, THROUGH EFFECTS ON THE **PANEL SURFACE** MADE OF STAINLESS STEEL OR BRUSHED ALUMINIUM.

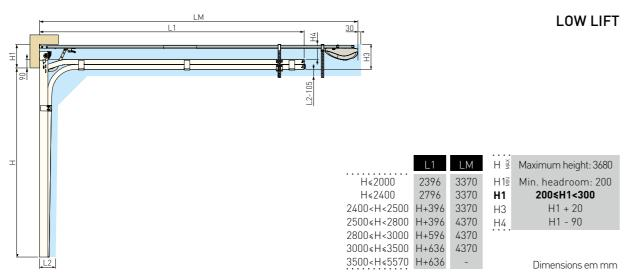


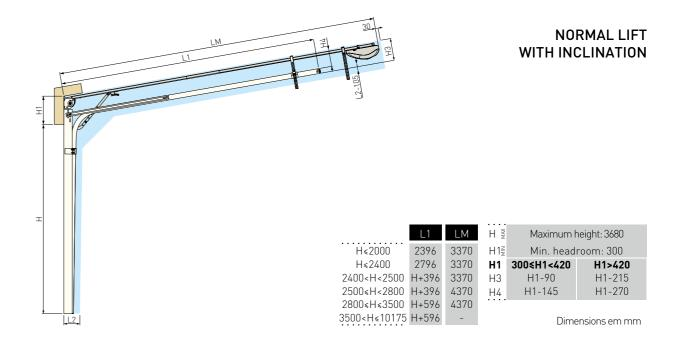
HEADROOMS

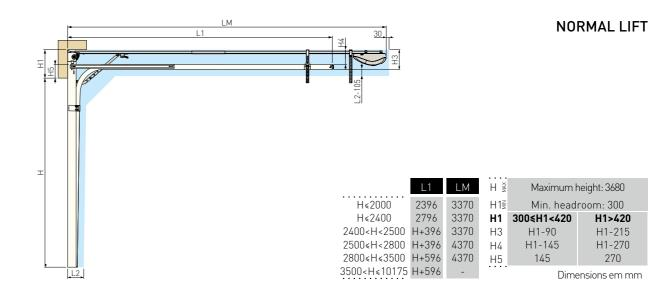
REAR SPRINGS
















MOTOR FOR RESIDENTIAL RESIDENTIAL

MOTOR FOR SECTIONAL AND UP-AND-OVER DOORS

LIKE IT is the latest innovation in home automation, with a range of solutions where high technology reigns. With different options in terms of power, the PRO delivers the performance of a motor

specially developed for the residential market, with easy programming functions, quality of conception and the elegance of a top design.





For doors with max. height of 2500mm

	PR060	PR080	PR0120
Power supply	230V 50Hz - 60Hz	230V 50Hz - 60Hz	230V 50Hz - 60Hz
Maximum door surface	8 m ²	12 m ²	16 m ²
Motor supply	24 Vdc	24 Vdc	24 Vdc
Power	100W	120W	150W
Decoding	Rolling Code	Rolling Code	Rolling Code
Working frequency	433,92 Mhz	433,92 Mhz	433,92 Mhz
Pulling force	600N	800N	1200N
Operating temperature	>-20°C, <+50°C	>-20°C, <+50°C	>-20°C, <+50°C
Protection level	30 IP	30 IP	30 IP
Speed	0,15 m/s	0,15 m/s	0,15 m/s
Duty cycle	45%	45%	45%
Relative humidity	≤ 90%	≤ 90%	≤ 90%
Courtesy light	LED	LED	LED
Motor dimensions	200x110x350 mm	200x110x350mm	200x110x350mm
Weight	3,5 kg	4,25kg	4,35kg
Command feed	Bat. CR 2016 3V (x2)	Bat. CR 2016 3V (x2)	Bat. CR 2016 3V (x2)
Door maximum height	2,5m*	2,5m*	2,5m*
builth the LVDDC12 part the maximum height is 2 Fm			

*with the LKPRC12 part the maximum height is 3.5m

ACCESSORIES



DIGIWIRELESS

The selectors LIKE IT offers the DIGIWIRELESS, a digital wireless key selector with Rolling code 433.92 MHz technology that is easily fixed on a wall for a regular utilization.



FAST4

The new line of remote controls FAST4 are the perfect combination of factors like aesthetics, functionality and design, which added the elegance and versatility needed every day. The protective plastic, very resistant, ensures a perfect and lasting life.

FAST4

Number of Channels
Encoding type
Transmission frequency
Irradiated power
Encoding
Maximum temperature
Capacity of signal

4 rolling-code 433,92MHz 1mw 64 bit 55°C 150-200m



VIS

The VIS photocell is an optical sensor with transmitter and receiver that work by infrared signal to detect the presence of obstacles, which function is to stop and reverse the door movement before it collide with a person or object in the area of operation.





FLASHING LIGHT

The beacon light is another component that Flexidoor provides as an option to be applied on its doors. Installing this component enables the signalization of the movements of our doors, functioning whenever they are closing or opening. As an alarm, it is undoubtedly a very efficient safety system allowing the pedestrian to easily check whether the door is in operation, avoiding possible accidents.



EXT2

The external receiver EXT2 have 2-channel rolling-code 433.92 MHz with 999 codes memory with plug-in for multiple applications.



WIRELESSBAND

Wireless pedestrian safety kit for automatic

WELL-BEING IS ALLWAYS ON OUR MIND!



RUA DA MAJOEIRA, Nº 400 APARTADO 542 2415 - 184 REGUEIRA DE PONTES LEIRIA • PORTUGAL

> TEL. +351 244 850 470 FAX. +351 244 850 471 INFO@FLEXIDOOR.PT

WWW.FLEXIDOOR.PT

CATRES.EN.01.18

DISTRIBUTOR





